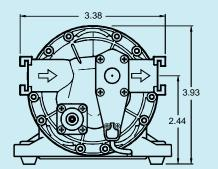
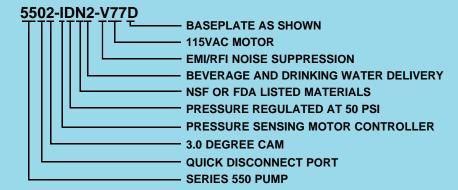
AQUAJET 550 SERIES PUMP

Model: 5502-IDN2-V77D



IDENTIFYING THE PART NUMBER:



SPECIFICATIONS:

■ MOTOR:

TYPE: 115 VAC, Permanent Magnet,
Totally Enclosed, Non-Ventilated
LEADS: 18 AWG, 6' Long Power Cord

TEMP. LIMITS: For User Safety, Optimal Performance, and

Maximum Motor Life, This Motor is Equipped with a

Thermal Protector that Limits the Motor Shell Temperature to 160°F (71°C), as Shown on the Heat

Rise Graph.

DUTY CYCLE: See Heat Rise Graph

■ PRESSURE CONTROLLER: Factory Set to Approximately 50 PSI.

■ PUMP DESIGN: 5 Chamber Diaphragm Pump, Self Priming,

Capable of Being Run Dry

■ TYPICAL APPLICATION: Beverage and Drinking Water Delivery

■ MATERIALS: Meets NSF Requirements

PUMP HOUSINGS: Polypropylene
VALVES: EPDM
DIAPHRAGM: Santoprene
FASTENERS: Stainless Steel

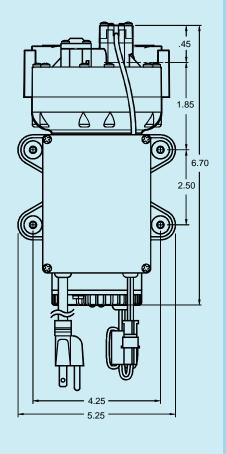
FASTENERS: Stainless Stee
CONTROLLER HOUSING: Aluminum

■ LIQUID TEMPERATURE: 140°F (60°C) Max.

■PRIMING CAPABILITIES: 11 Feet

■ FITTINGS:

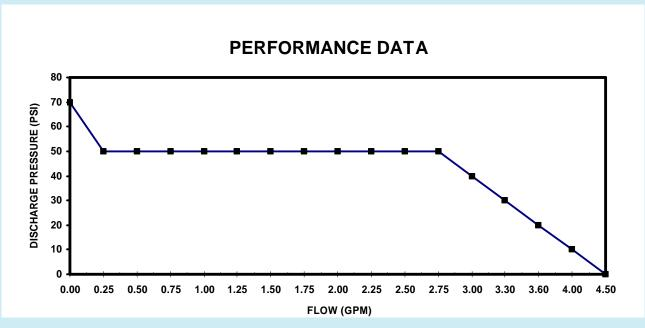
		HOSE BARB SIZE		
TYPE	SHAPE	1/2"	5/8"	3/4"
QUICK DISCONNECT	STRAIGHT	QBS-554	QBS-555	QBS-556
QUICK DISCONNECT	ELBOW	QBE-554	QBE-555	QBE-556



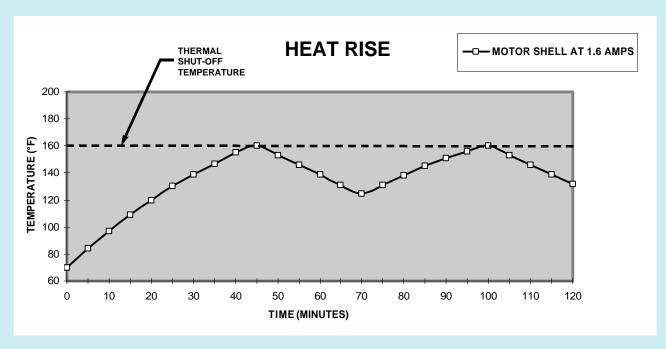
WEIGHT: 8 lbs.

AQUAJET 550 SERIES PUMP

Model: 5502-IDN2-V77D



PERFORMANCE MEASURED WITH FLOODED INLET (0 PSI), 70°F (21°C) AMBIENT AND WATER TEMPERATURE, AND VOLTAGE CONTROLLED AT 115 VAC. FLOWS WERE RECORDED AFTER TEMPERATURES HAD STABILIZED. POSITIVE INLET PRESSURE WILL INCREASE THE MAXIMUM FLOW AT THE REGULATED DISCHARGE PRESSURE. MAXIMUM INLET PRESSURE IS 60 PSI.



The Aquajet 550 Series Pump is capable of sustaining continuous running for approximately 45 minutes, as shown in the above Heat Rise graph. The motor is equipped with an auto reset thermal protector that will shut down the system, allowing the components to cool. After approximately 25 minutes the pump will restart.

ALL PERFORMANCE AND HEAT RISE FIGURES ARE APPROXIMATE. ACTUAL VALUES WILL VARY WITH AMBIENT CONDITIONS.